

Alexandria Public Schools COVID-19 Dashboard





710	4,186
Total Staff	Total Students
261	990
Total Confirmed Staff Cases	Total Confirmed Student Cases
4	17
Total Active Staff Cases	Total Active Student Cases
0.56%	0.40%
Percent Staff with Active Cases	Percent Students with Active Cases

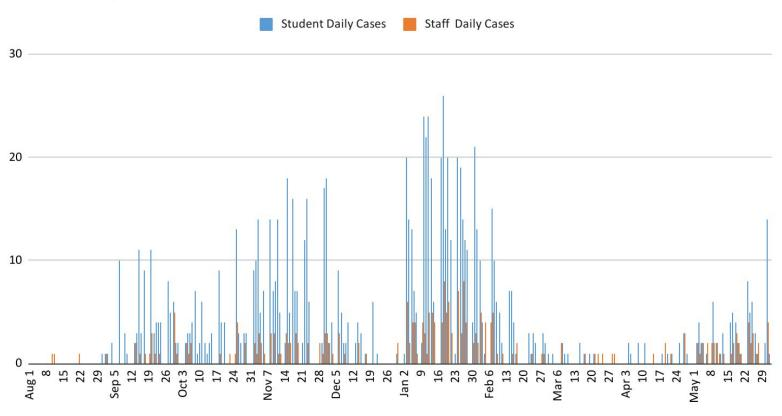
Total student count reflects PreK-12 enrollment as of October 1, 2021

COVID-19 vaccine opportunities have been offered to all staff members

This dashboard is updated weekly and represents a snapshot of data through June 1, 2022

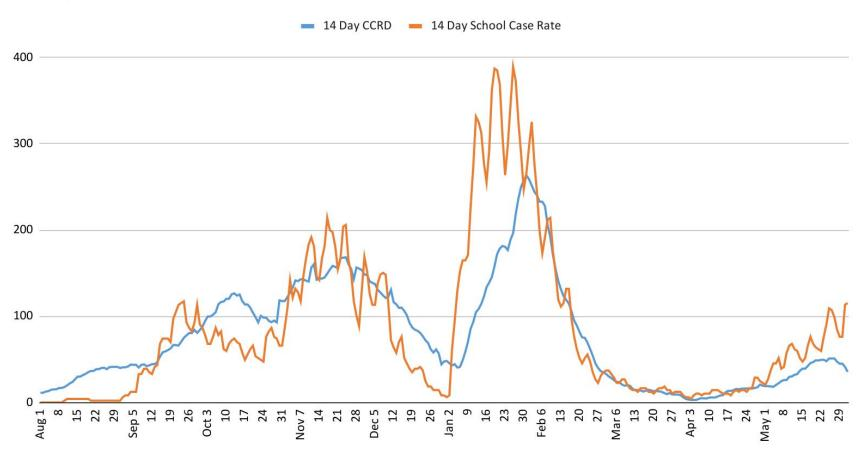
Student and staff positive cases by date Aug 2021 to Jun 2022

Student Daily Cases and Staff Daily Cases



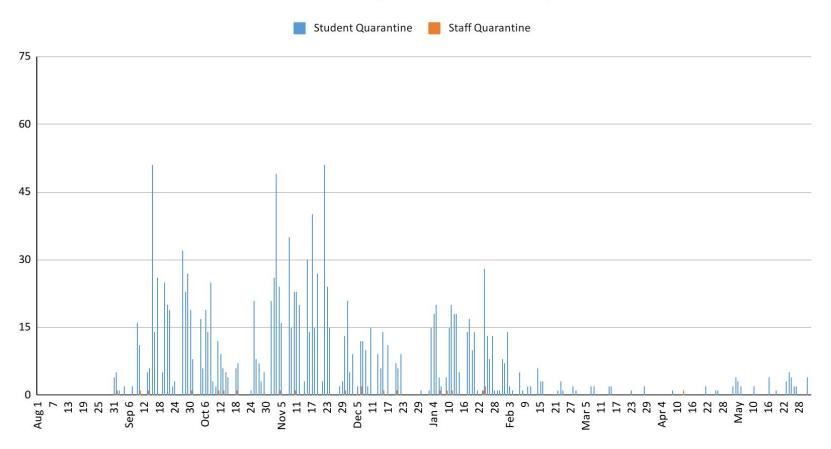
County Case Rate Data and APS Data Aug 2021 to Jun 2022

14 Day CCRD and 14 Day School Case Rate



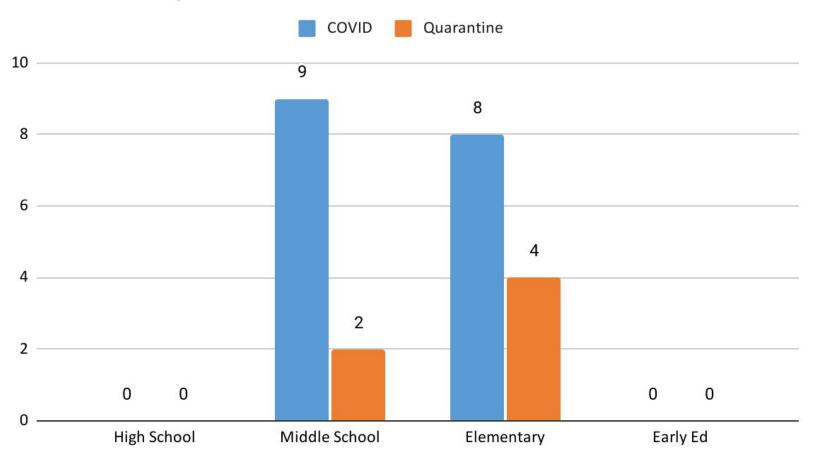
Students/staff by date placed in quarantine via close contact with a positive case

Student Quarantine and Staff Quarantine Aug 2021 to Jun 2022 by date



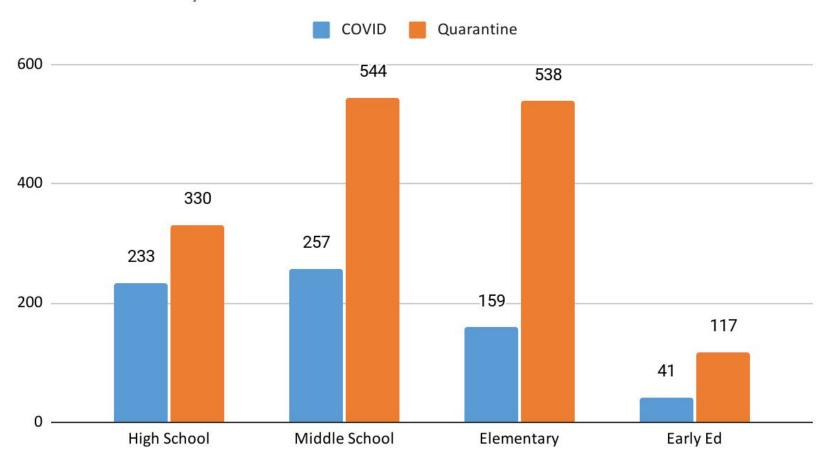
Student Data by Level

Student Data by Level: Active Cases and Quarantines



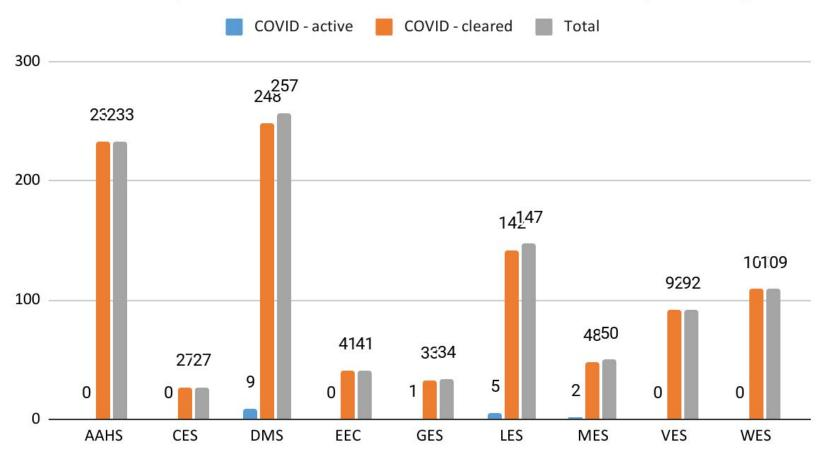
Student Data by Level

Student Data by Level: Cumulative Numbers - Cases and Quarantines



Student Data by Level

COVID - active, COVID - cleared and Cumulative Total by Building



Tier Level by Number of Cases Historical Data through Feb. 9, 2022

school	Englis	nent	seQ.	Sed		23.29	30.0	1.3	d. 14.20	2.21.27	28.NOV	3/0/10		1823		28/	0.15 De	. 16.21 Des	. 2.1ar			20.26		2/2	riei	On Solo	Ties Ties	117.2.2	300
Carlos	108	()	5	3	2	2		2	0	0	1	0	0	0	0	2	2	1	5	1	3	1		0-1	2	3	4+	1.1 1.1
Garfield	126	3	3	3	0	0	0	(0	2	0	0	0	0	0	3	3	0	1	2	4	5	2		0-1	2	3	4+	
Lincoln	444	3	3	8	1	3	5	1	2 2	6	14	15	13	5	6	1	2	3	13	12	3	9	7		0-2	3-5	6-12	13+	
Miltona	136		1	1	0	2	1	(0	2	2	0	1	4	2	1	0	0	14	6	8	3	0		0-1	2	3	4+	
Voyager	450		1	8	6	5	2	() 4	3	4	11	11	4	2	3	0	6	5	7	4	6	5		0-2	3-5	6-12	13+	
Woodland	414	()	2	5	0	2		2	5	4	10	11	11	2	2	0	2	2	18	4	12	2		0-2	3-5	6-12	13+	
Discovery	979	7	7	12	10	4	8	(5	11	13	19	22	11	6	6	3	8	10	29	16	16	9		0-4	5-10	11-28	29+	
AAHS	1,314	100	3	8	7	6	4	4	1 10	10	10	11	8	12	11	9	5	11	22	36	14	6	6		0-6	7-13	14-38	39+	
Staff	710	- 2	2	9	6	10	2	(5	9	9	13	8	9	6	3	2	13	9	22	14	13	10		0-3	4-7	8-20	21+	

Tier Level by Number of Cases As of Feb. 7, 2022 Updated Mitigation Guide

school	Englis	Nett 12	2	80° 40°	10.16 10.16	17.73	0.24.42	1.2 M	a. 10.16	1.7.23 M. 17.23	at. 24.30	1.31.AS	15 AS	1,14,20	1.2.26 AC	27.42	No. Me	W12.18	W19.25	ay 26.1un. 2	18	11. 18º	13.	Tell 35 tolo
Carlos	108	3	1	. 0	0	0	0	0	0	0	0	0	0	0	0	0	0	0	0		0-1	2	3	4+
Garfield	126	5	2	1	0	0	0	0	0	0	0	1	1	0	0	0	0	3	1		0-1	2	3	4+
Lincoln	444	9	7	2	1	0	0	0	0	0	0	0	0	1	0	2	0	9	5		0-7	8-11	12-14	15+
Miltona	136	3	(0	2	0	0	0	0	0	0	0	0	0	0	0	0	1	2		0-1	2	3	4+
Voyager	450	6		0	0	0	0	0	0	0	0	0	0	1	1	1	1	1	0		0-7	8-11	12-14	15+
Woodland	414	12	. 2	3	0	1	0	0	0	0	0	0	0	0	0	0	1	2	0		0-7	8-11	12-14	15+
Discovery	979	16	9	7	1	0	2	0	0	0	0	0	0	0	4	4	6	3	9		0-19	20-28	29-33	34+
AAHS	1,314	6	6	6	1	2	0	2	1	0	3	2	1	0	2	2	3	0	0		0-25	26-38	39-45	46+
Staff	710	13	10	2	1	0	1	0	2	2	0	0	3	0	4	6	6	9	4		0-13	14-20	21-24	25+